

Razer Forge TV was built to bring hard-core gaming and entertainment to the big screen. Forge TV opens the gateway for next-level Android gaming that is designed for the serious gamer. Intense Full HD graphics combined with the Razer Serval controller provide the detail and precision that is needed to dominate the living room.

TABLE OF CONTENTS

1. PACKAGE CONTENTS / REGISTRATION / TECHNICAL SU	JPPORT4
2. DEVICE LAYOUT	5
3. SETTING UP YOUR RAZER FORGE TV	5
4. SAFETY AND MAINTENANCE	7
5. LEGALESE	8

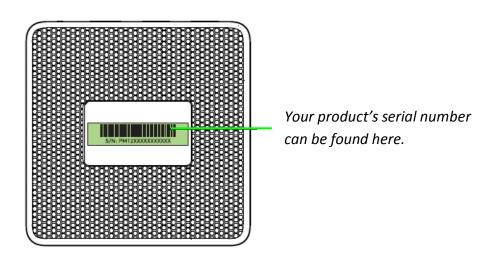
1. PACKAGE CONTENTS / REGISTRATION / TECHNICAL SUPPORT

PACKAGE CONTENTS

- Razer Forge TV
- Power adapter*
- Power connector cable
- Important product information guide

REGISTRATION

Sign up now for a Razer Synapse account to get real-time information on your product's warranty status. To learn more about Razer Synapse and all its features, visit www.razerzone.com/synapse. If you are already a Razer Synapse user, register your product by clicking on your email address at the Razer Synapse application and select www.razerzone.com/registration. Please note that you will not be able to view your warranty status if you register via the website.



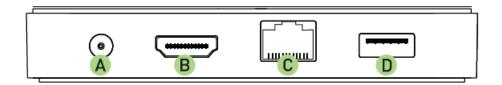
TECHNICAL SUPPORT

What you'll get:

- 1 year limited manufacturer's warranty.
- Free online technical support at www.razersupport.com.

^{*} May include adapter plugs for specific regions.

2. DEVICE LAYOUT



- A. Power port
- B. HDMI port
- C. Ethernet port
- D. USB port

3. SETTING UP YOUR RAZER FORGE TV

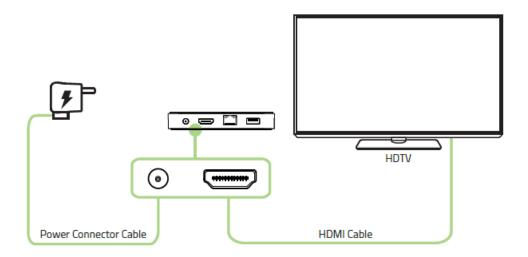
1. Download and install the Forge TV Remote app on your compatible Android or iOS smartphone or tablet.



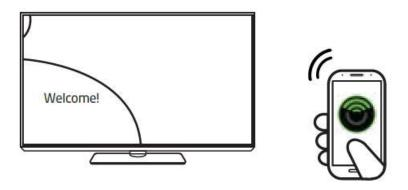




2. Connect the HDMI cable (not included) from the Razer Forge TV to your television and plug the power connector to your power outlet.



3. Follow the on-screen instructions to set up your Razer Forge TV using the Forge TV Remote app.



You are now ready to use the Razer Forge TV. Have fun!

For instructions on how to set up the Razer Forge TV with the Razer Serval Controller, please refer to the Razer Serval Quick Start Guide.

4. SAFETY AND MAINTENANCE

SAFETY GUIDELINES

In order to achieve maximum safety while using your Razer Forge TV, we suggest that you adopt the following guidelines:

- 1. Should you have trouble operating the device properly and troubleshooting does not work, contact the Razer hotline or go to **www.razersupport.com** for support. Do not attempt to service or fix the device yourself at any time.
- 2. Do not take apart the device (doing so will void your warranty) and do not operate it under abnormal current loads.
- 3. Keep your device away from liquid, humidity or moisture. Operate your device only within the specified temperature range of 0°C (32°F) to 35°C (95°F). Should you operate it in a temperature that is beyond this range, unplug and switch off the device in order to let the temperature stabilize within the optimal temperature range.

MAINTENANCE AND USE

The Razer Forge TV requires minimum maintenance to keep it in optimum condition. Once a month we recommend you unplug the device and clean it using a soft cloth to prevent dirt build-up. Do not use soap or harsh cleaning agents.

5. LEGALESE

COPYRIGHT AND INTELLECTUAL PROPERTY INFORMATION

©2015 Razer Inc. Patent Pending. All Rights Reserved. Razer, the Razer Triple-Headed Snake logo, the Razer distressed word logo and other trademarks contained herein are trademarks or registered trademarks of Razer Inc. and/or its affiliated or associated companies, registered in the United States and/or other countries.

The Bluetooth® word mark and logos are registered trademarks owned by Bluetooth SIG, Inc. and any use of such marks by Razer is under license.

Android, Android TV, Google Cast, and other marks are trademarks of Google Inc.

Razer Inc. ("Razer") may have copyright, trademarks, trade secrets, patents, patent applications, or other intellectual property rights (whether registered or unregistered) concerning the product in this guide. Furnishing of this guide does not give you a license to any such copyright, trademark, patent or other intellectual property right. The Razer Forge TV (the "Product") may differ from pictures whether on packaging or otherwise. Razer assumes no responsibility for such differences or for any errors that may appear. Information contained herein is subject to change without notice.

LIMITED PRODUCT WARRANTY

For the latest and current terms of the Limited Product Warranty, please visit www.razerzone.com/warranty.

LIMITATION OF LIABILITY

Razer shall in no event be liable for any lost profits, loss of information or data, special, incidental, indirect, punitive or consequential or incidental damages, arising in any way out of distribution of, sale of, resale of, use of, or inability to use the Product. In no event shall Razer's liability exceed the retail purchase price of the Product.

COSTS OF PROCUREMENT

For the avoidance of doubt, in no event will Razer be liable for any costs of procurement unless it has been advised of the possibility of such damages, and in no case shall Razer be liable for any costs of procurement liability exceeding the retail purchase price of the Product.

GENERAL

These terms shall be governed by and construed under the laws of the jurisdiction in which the Product was purchased. If any term herein is held to be invalid or unenforceable, then such term (in so far as it is invalid or unenforceable) shall be given no effect and deemed to be excluded without invalidating any of the remaining terms. Razer reserves the right to amend any term at any time without notice.